# The new BMW 740e iPerformance, the new BMW 740Le iPerformance, the new BMW 740Le xDrive iPerformance.



Contents.

1.	At a glance.	2
2.	BMW i technology for the luxury class.  The new BMW 740e iPerformance, the new BMW 740Le iPerformance, the new BMW 740Le xDrive iPerformance.  (Short version)	5
3.	BMW i technology for the luxury class.  The new BMW 740e iPerformance, the new BMW 740Le iPerformance, the new BMW 740Le xDrive iPerformance.  (Long version)	10
4.	Specifications.	21
5.	Output and torque diagrams.	25
6.	Exterior and interior dimensions.	27

06/2016 Page 2

#### 1. At a glance.



 BMW i technology makes its debut in the new BMW 7 Series model range; three variants of the luxury sedan available with plug-in hybrid drive system: BMW 740e iPerformance with standard wheelbase and BMW 740Le iPerformance with long wheelbase, BMW 740Le xDrive iPerformance with intelligent all-wheel drive.

- BMW eDrive drive system technology and Carbon Core body structure derived from the development of BMW i models.
- Four-cylinder petrol engine with BMW TwinPower Turbo technology and permanently excited synchronous electric motor integrated into the eight-speed Steptronic transmission generate a total system output of 240 kW/326 hp and combined torque of 500 Nm (369 lb-ft); petrol consumption combined: 2.2 2.0 l/100 km / 128.4 141.2 mpg imp (BMW 740Le xDrive iPerformance: 2.5 2.1 [113 134.5 mpg imp]), CO<sub>2</sub> emissions combined: 50 45 g/km (BMW 740Le iPerformance: 51 45 g/km, BMW 740Le xDrive iPerformance: 56 49 g/km).
- Lithium-ion high-voltage battery with gross capacity of 9.2 kWh (net capacity: 7.4 kWh) benefiting from specific further development for this model; compact and crash-safe positioning underneath the rear seat bench; can be charged from a domestic power socket in under four hours or from a BMW i Wallbox in under three hours.
- Range on electric power only in the EU test cycle: 44 48 kilometres / 27 30 miles (BMW 740Le xDrive iPerformance: 41 45 km / 25 28 miles); top speed on electric power only: 140 km/h (87 mph).
- Intelligent operating strategy delivers assured dynamics and unbeatable efficiency; can be driven on electric power alone in city traffic and cross-country; electric boost supplements the combustion engine with extremely rapid response under acceleration; electric assist eases the loads on the combustion engine and reduces petrol consumption when greater performance is required; energy recuperation on the overrun and targeted generation of electric power under load increase the energy reserves of the high-voltage battery.

- Driving Experience Control switch with ADAPTIVE mode and ECO PRO mode including coasting function; eDrive button allows the driver to select the hybrid function as and when required; standard setting AUTO eDRIVE optimises the interplay of the electric motor and combustion engine; MAX eDRIVE for all-electric driving; Battery Control setting efficiently raises the engine's load points and uses energy recuperation to maintain or increase the charge of the high-voltage battery for all-electric driving later in the journey.
- Hybrid-specific proactive energy management; link-up with navigation system allows route-specific operating strategy for optimised efficiency and arrival at the entered destination in pure-electric driving mode.
- Unique overall vehicle concept and extensive transfer of technology from BMW i deliver leading efficiency in the luxury sedan segment;
   BMW eDrive drive system technology, BMW EfficientLightweight, optimised aerodynamics (including Active Air Stream kidney grille).
- Standard-fitted auxiliary heating and air conditioning function, including
  preconditioning of the interior temperature; the required energy is drawn
  from the high-voltage battery or the mains supply while the car is charging.
- Larger boot capacity than any rival; 420 litres with a level load surface; stowage volume can be expanded by lowering the rear section of the load compartment floor.
- Hybrid-specific Efficiencytainment, including display of petrol consumption history, energy flows and operating strategy in the Control Display.
- Model-specific design features indicate the transfer of technology from BMW i: "eDrive" badges on the C-pillars, BMW i logo on the front side panels (left and right), BMW kidney grille with bars in BMW i Blue, blue hub covers.
- M Sport package, Pure Excellence exterior design and interior design packages and BMW Individual Design Composition are available for all BMW iPerformance variants of the BMW 7 Series model range.
- Model variants:

BMW 740e iPerformance, BMW 740Le iPerformance, BMW 740Le xDrive iPerformance: Four-cylinder in-line petrol engine with BMW TwinPower Turbo technology (twin-scroll turbocharger, direct injection, VALVETRONIC, Double-VANOS).

Capacity: 1,998 cc, output: 190 kW/258 hp at 5,000 – 6,500 rpm,

max. torque: 400 Nm (295 lb-ft) at 1,550 - 4,400 rpm;

BMW eDrive technology with synchronous electric motor,

maximum output: 83 kW/113 hp, maximum torque: 250 Nm (184 lb-ft),

lithium-ion high-voltage battery;

Overall system output: 240 kW/326 hp, overall system torque: 500 Nm (369 lb-ft).

Acceleration [0 – 100 km/h (62 mph)]: 5.4 seconds (BMW 740Le iPerformance: 5.5 seconds, BMW 740Le xDrive iPerformance: 5.3 seconds).

Top speed: 250 km/h / 155 mph (electronically limited),

top speed on electric power: 140 km/h (87 mph).

Electric range\*\*: 44 – 48 km / 27 – 30 miles (BMW 740Le iPerformance:

44 – 48 km [27 – 30 miles], BMW 740Le xDrive iPerformance: 41 – 45 km [25 – 28 miles]).

Combined petrol consumption\*\*: 2.2 – 2.0 litres/100 kilometres / 128.4 – 141.2 mpg imp (BMW 740Le iPerformance: 2.2 – 2.0 /100 km [128.4 – 141.2 mpg imp], BMW 740Le xDrive iPerformance: 2.5 – 2.1 litres [113 – 134.5 mpg imp]).

Electric power consumption combined\*: 13.3 – 12.5 kWh/100 kilometres (BMW 740Le iPerformance: 13.3 – 12.6 kWh, BMW 740Le xDrive iPerformance: 13.9 – 13.2 kWh).

 $CO_2$  emissions from petrol \*\*: 50 - 45 g/km (BMW 740Le iPerformance: 51 - 45 g/km, BMW 740Le xDrive iPerformance: 56 - 49 g/km). Exhaust standard: EU6.

Further information on official fuel consumption figures, specific  $\mathrm{CO}_2$  emission values and the electric power consumption of new passenger cars is included in the following guideline: "Leitfaden über Kraftstoffverbrauch, die  $\mathrm{CO}_2$ -Emissionen und den Stromverbrauch neuer Personenkraftwagen" (Guideline for fuel consumption,  $\mathrm{CO}_2$  emissions and electric power consumption of new passenger cars), which can be obtained from all dealerships, from the Deutsche Automobil Treuhand GmbH (DAT), Hellmuth-Hirth-Str. 1, 73760 Ostfildern-Scharnhausen and at http://www.dat.de/en/offers/publications/guideline-for-fuel-consumption.html. Leitfaden $\mathrm{CO}_2$  (Guideline $\mathrm{CO}_2$ ) (PDF -2.7 MB)

<sup>\*\*</sup> Figures as calculated in the EU test cycle for plug-in hybrid vehicles, may vary depending on the tyre format specified.

Page 5

## 2. BMW i technology for the luxury class:



The new BMW 740e iPerformance, the new BMW 740Le iPerformance, the new BMW 740Le xDrive iPerformance.

(Short version)

the front and rear wheels.

The BMW eDrive drive system technology developed for BMW i cars has arrived in the new BMW 7 Series model range in the shape of three plug-in hybrid luxury sedans. The trio source their power from the myriad talents of a latest-generation four-cylinder petrol engine with BMW TwinPower Turbo technology and an electric motor. Together, they deliver a system output of 240 kW/326 hp. The new BMW 740e iPerformance with standard wheelbase and the new BMW 740Le iPerformance with long wheelbase capture the imagination with supreme dynamics, yet also record average petrol consumption of 2.2-2.0 litres per 100 kilometres / 128.4-141.2 mpg imp and  $CO_2$  emissions of 50-45 grams per kilometre (BMW 740Le iPerformance: 51-45 g/km). In the new BMW 740Le xDrive iPerformance (petrol consumption combined: 2.5-2.1 l/100 km [113-134.5 mpg imp];  $CO_2$  emissions combined: 2.5-2.1 l/100 km [113-134.5 mpg imp];  $CO_2$  emissions combined: 2.5-2.1 l/100 km [2.5-2.1 l/100 km

The plug-in hybrid variants of the new BMW 7 Series allow top-level driving pleasure, long-distance comfort and luxury to be experienced in combination with all-electric, locally emission-free mobility as well. The BMW iPerformance Automobiles represent the most rigorous implementation yet of Efficient Dynamics in vehicles from the BMW brand. Both BMW eDrive and the body structure with Carbon Core are rooted in know-how from BMW i. When it comes to charging the high-voltage battery, customers benefit from innovative products and services originally developed for BMW i. The BMW 740e iPerformance, BMW 740Le iPerformance and BMW 740Le xDrive iPerformance can also be specified as an option with antidazzle BMW Laserlight, which celebrated its world premiere in the BMW i8 plug-in hybrid sports car.

Intelligent energy management optimises the interplay of the combustion engine and electric motor. The electric boost function provides a noticeable increase in dynamic vigour – expressed most prominently by the powertrain's instantaneous responses – and combines with enhanced efficiency courtesy of the electric assist function and the opportunity to drive through town and cross-country on electric power only to create a unique symbiosis of driving

Page 6

pleasure and sustainability. The maximum electric range, as per the EU test cycle for plug-in hybrid vehicles, is 44 – 48 kilometres / 27 – 30 miles for the BMW 740e iPerformance and BMW 740Le iPerformance, or 41 – 45 kilometres / 25 – 28 miles for the BMW 740Le xDrive iPerformance (figures may vary depending on the tyre format specified).

## The best of two worlds: BMW eDrive and BMW TwinPower Turbo technology.

The combustion engine with BMW TwinPower Turbo technology employed by the plug-in hybrid variants of the new BMW 7 Series is a member of the new Efficient Dynamics engine family. Developing maximum output of 190 kW/258 hp, it is the most powerful four-cylinder engine ever fitted in a series-produced BMW. Instantaneous power delivery and peak torque of 400 Newton metres (295 lb-ft) – on tap across a wide rev range (1,550 – 4,400 rpm) – imbue the 2.0-litre unit with vivaciously sporty yet also poised and authoritative performance. In addition, the new engine displays outstanding refinement.

The electric drive system, based on the principle of a permanently excited synchronous motor, boasts exceptionally high power density with a maximum output of 83 kW/113 hp. As is characteristic for electric drive systems, it serves up its peak torque of 250 Newton metres (184 lb-ft) from the word go. The boost effect for the combustion engine provides the driver with thrillingly instantaneous responses. Furthermore, the electric motor takes on the role of a generator which – depending on the hybrid function selected – is powered either by recuperating braking energy or by efficiently raising the engine's load points. It then feeds the energy it generates into the high-voltage battery.

The electric motor is fully integrated into the eight-speed Steptronic transmission. This ensures that pure-electric driving, the dynamics-enhancing electric boost function and the recuperation of braking energy are all extremely efficient. The eight-speed Steptronic transmission has outstanding internal efficiency, top-class shift dynamics and shift comfort, and a compact construction. Gearshift paddles on the steering wheel are available as an option, enabling the driver to make manual gear selections with exceptional swiftness and the greatest of ease.

Working together intelligently, the combustion engine and electric drive system bring a system output of 240 kW/326 hp and a combined peak torque of 500 Newton metres (369 lb-ft) to the table. Immediate response to every movement of the accelerator and sustained delivery of dynamic power allow the BMW 740e iPerformance to dash from 0 to 100 km/h (62 mph) in

5.4 seconds and the BMW 740Le iPerformance to complete the same sprint in 5.5 seconds.

The cars' sporty driving characteristics are accompanied by extraordinarily low petrol consumption and emissions. The BMW 740e iPerformance and BMW 740Le iPerformance both record combined petrol consumption of 2.2 – 2.0 litres per 100 kilometres (128.4 – 141.2 mpg imp). The  $CO_2$  emissions associated with petrol consumption are 50 – 45 grams per kilometre (figures as calculated in the EU test cycle for plug-in hybrid vehicles, may vary depending on the tyre format specified). The exceptional efficiency of the BMW eDrive technology developed using know-how from BMW i is revealed once again in all-electric, locally emission-free driving. The electric power consumption of the plug-in hybrid luxury sedans, as calculated in the EU test cycle, stands at 13.3 – 12.5 kWh per 100 kilometres for the BMW 740Le iPerformance and 13.3 – 12.6 kWh per 100 kilometres for the BMW 740Le iPerformance (figures may vary depending on the tyre format specified).

### BMW 740Le xDrive iPerformance: permanent all-wheel drive also applies to all-electric driving.

The BMW 740Le xDrive iPerformance follows in the tyre tracks of the BMW X5 xDrive40e iPerformance Sports Activity Vehicle as the brand's second model to distribute its power permanently to all four wheels in pure-electric driving, when the combustion engine cuts in and when both drive systems are in use at the same time. The intelligent all-wheel-drive system ensures supreme traction, optimised directional stability and enhanced agility through enthusiastically taken corners in all weather and road conditions.

Perfectly executed power distribution between the front and rear wheels gives the BMW 740Le xDrive iPerformance extremely dynamic accelerative ability, with the journey from rest to 100 km/h (62 mph) completed in 5.3 seconds. Yet the petrol consumption of the BMW 740Le xDrive iPerformance is just 2.5 – 2.1 litres per 100 kilometres (113 – 134.5 mpg imp) combined, while the associated CO<sub>2</sub> emissions are 56 – 49 grams per kilometre (figures as calculated in the EU test cycle for plug-in hybrid vehicles, may vary depending on the tyre format specified). The combined electric power consumption of the BMW 740Le xDrive iPerformance in the EU test cycle comes in at between 13.9 and 13.2 kWh per 100 kilometres (figures may vary depending on the tyre format specified).

#### eDrive button allows powertrain control to be configured as desired.

The driver can use the eDrive button on the centre console to change how the plug-in hybrid drive system operates. In the AUTO eDRIVE hybrid

function, intelligent energy management ensures the combustion engine and electric motor work together with maximum efficiency and to dynamically optimised effect. The operating strategy defaults to all-electric mode at low and moderate speeds to utilise the advantages of locally emission-free mobility as widely as possible. The combustion engine only joins the fray at a speed of around 80 km/h (50 mph) or under heavy throttle applications.

The driver can switch to the MAX eDRIVE pure-electric mode at the touch of a button. In this setting the car is powered exclusively by the electric motor, although the combustion engine can be brought into play at any time by pushing the accelerator into kickdown. In the MAX eDRIVE setting, the BMW iPerformance variants of the new BMW 7 Series have a pure-electric top speed of 140 km/h (87 mph).

The Battery Control setting allows the charge of the high-voltage battery to be set manually. The driver can input a target value between 30 and 100 per cent of maximum charge, which is then available for pure-electric driving later in the journey. For example, electric power can be held back or even increased while on the motorway so it can be used subsequently for locally emission-free driving in town.

## Driving Experience Control switch with ADAPTIVE mode, clearly noticeable differentiation between SPORT, COMFORT and ECO PRO mode.

The plug-in hybrid variants of the new BMW 7 Series are also equipped as standard with the newly designed Driving Experience Control switch on the centre console. At the touch of a button, the driver can activate a vehicle setting that optimises dynamics, comfort or efficiency. The range of characters encompassed by ECO PRO, COMFORT and SPORT modes are even more clearly defined than with conventionally powered vehicles.

Beyond this, the Driving Experience Control switch offers the option of selecting ADAPTIVE mode. In this setting, the car's responses adapt noticeably to the driver's style and route profile.

## High-voltage lithium-ion battery: developed specifically for the models at hand, integrated with space-saving skill.

The high-voltage lithium-ion battery has a gross capacity of 9.2 kWh and net capacity of 7.4 kWh. It is accommodated underneath the rear seat bench in a space-saving position that also provides optimum crash safety. The BMW iPerformance variants of the new BMW 7 Series therefore also benefit from a level surface in the luggage compartment, which offers a capacity of

Page 9

420 litres. The stowage volume and practicality of the load area set the benchmark in the luxury plug-in hybrid sedan segment.

The energy flow between the high-voltage battery, electric motor and charger is controlled by power electronics likewise developed specifically for these models. The power electronics also regulate the supply of energy from the high-voltage battery to the 12V onboard electrical system via a voltage transformer.

### Simple, hassle-free and flexible charging thanks to innovative products and services von BMW 360° ELECTRIC.

The high-voltage battery can be topped up with energy from any domestic power socket, a Wallbox designed for higher currents or public charging stations. The battery can be fully charged in under four hours from a domestic power socket and in under three hours from a BMW i Wallbox. Added to which, BMW 360° ELECTRIC includes the ChargeNow service, which grants straightforward access to partner charging stations and can also be used for the convenient billing of monthly energy costs.

#### Standard specification includes auxiliary air conditioning.

The high level of standard specification for the BMW 740e iPerformance, BMW 740Le iPerformance and BMW 740Le xDrive iPerformance includes LED headlights, the BMW Display Key, the ConnectedDrive navigation package, smartphone integration with inductive charging facility for the phone battery, and an iDrive operating system expanded to include a touchscreen function for the Control Display and the globally unique BMW gesture control feature. Customers can also look forward to auxiliary heating and air conditioning, which allow them to prepare the car's interior temperature in advance. The heating and air conditioning system of the plug-in hybrid models is supplied with energy from the high-voltage battery. When the car's battery is being charged, the auxiliary air conditioning function is powered by the mains supply.

The charger connection for the high-voltage battery can be found under the flap in the left-hand front side panel. The high-set position of the connection makes the charging process easier. Standard equipment includes a charging cable for use with a domestic power socket, which can be stored in a bag in the boot area to save space. Inside the BMW 740e iPerformance, BMW 740Le iPerformance and BMW 740Le xDrive iPerformance, the most prominent hybrid-specific features include – in addition to the eDrive button – special graphic displays in the instrument cluster and Control Display. On the outside, the transfer of technology from BMW i is flagged up by "eDrive"

06/2016 Page 10

badges on the C-pillars, the BMW i logo on the front side panels (left and right), BMW kidney grille bars in BMW i Blue and blue hub covers.

## Exceptional efficiency coupled with driving pleasure, long-distance comfort and made-to-measure luxury.

The iPerformance variants of the BMW 7 Series model range bring together exceptional efficiency and a form of luxurious driving pleasure and long-distance comfort that speaks to both the present and the future. Both the front and rear seats can be specified as an option with comfort seats, active seat ventilation, a massage function with Vitality Programme and the Heat Comfort package. Maximising personal wellbeing in the rear compartment of the BMW 740Le iPerformance and BMW 740Le xDrive iPerformance, meanwhile, is the Executive Lounge option. Moreover, the Sky Lounge Panorama glass roof is also available for these models.

The selection of driver assistance systems includes the new-generation BMW Head-Up Display as well as the Parking Assistant, Driving Assistant, Driving Assistant Plus and Surround View systems. The iPerformance variants of the new BMW 7 Series can also be ordered as an option with the M Sport package, Pure Excellence exterior design and interior design packages and BMW Individual Design Composition.

#### Flexible and efficient production of electric drive systems in modelspecific configurations.

The BMW Group uses the knowledge gained in the development of BMW i cars for the production of its own electric motors and high-voltage batteries. BMW eDrive technology is also employed in the BMW iPerformance models. The company's stand-out expertise in the field of electric drive systems is reflected not only in the exceptional performance of the electric motors and high-voltage batteries, but also in efficient production methods. An intelligent modular system for eDrive technology and a flexible production concept enable the BMW Group to respond quickly and precisely to customer requirements the world over.

Page 11

## 3. BMW i technology for the luxury class:



The new BMW 740e iPerformance, the new BMW 740Le iPerformance, the new BMW 740Le xDrive iPerformance.

(Long version)

The pioneering character of the new BMW 7 Series model range is thrust into the spotlight once again with the introduction of an intelligent drive concept that is as innovative as it is intelligent. The BMW eDrive technology based on the knowledge gained from the development of BMW i cars has arrived in the luxury class and adds outstanding sustainability-led qualities to the established leadership credentials of the new BMW 7 Series. The trio of luxury sedans the BMW premium brand is presenting at the pinnacle of its model line-up are powered by a plug-in hybrid drive system using the precisely executed interplay of a four-cylinder petrol engine with BMW TwinPower Turbo technology and an electric motor integrated into the eight-speed Steptronic transmission to generate a system output of 240 kW/326 hp. The new BMW 740e iPerformance with standard wheelbase and the new BMW 740Le iPerformance with long wheelbase capture the imagination with supreme dynamics, yet also record average petrol consumption of 2.2 -2.0 litres per 100 kilometres (128.4 – 141.2 mpg imp) and CO<sub>2</sub> emissions of 50 – 45 grams per kilometre (BMW 740Le iPerformance: 51 – 45 grams per kilometre). In the new BMW 740Le xDrive iPerformance (petrol consumption combined: 2.5 – 2.1 l/100 km [113 – 134.5 mpg imp]; CO<sub>2</sub> emissions combined: 56 – 49 g/km), intelligent all-wheel drive distributes the combined power of the combustion engine and electric motor permanently and as required between the front and rear wheels.

The plug-in hybrid variants of the new BMW 7 Series allow top-level driving pleasure and long-distance comfort to be experienced with the added virtues of all-electric, locally emission-free mobility. As such, the BMW iPerformance Automobiles represent the most rigorous implementation yet of Efficient Dynamics in vehicles from the BMW brand. Their BMW eDrive technology teams up with intelligent energy management, an extensive weight-reduction programme under the banner of BMW EfficientLightweight and innovative aerodynamics optimisation measures.

The BMW Group defined the gaugeable sustainability targets for the new BMW 7 Series – spanning the vehicle's entire life cycle – in the early strategic phase of development and actively implemented them throughout the development process. The environmental impact termed the "greenhouse potential", which is measured on the basis of the  $CO_2e$  emissions produced by everything from the extraction of raw materials through the entire

06/2016 Page 12

manufacturing and usage phase to recycling at the end of the vehicle's life, is around 30 per cent lower than in the predecessor model. The results and the life cycle assessment process have been independently certified in accordance with ISO 14040/44 taking the example of a BMW 740Li. These improvements have been achieved through measures including the use of secondary aluminium in cast components and recycled plastics, and by increasing the proportion of power from renewable sources used in vehicle production. The BMW eDrive technology in the BMW 740Le iPerformance ensures its greenhouse potential ( $CO_2e$ ) is a further 27 per cent or so lower than that of the conventionally powered BMW 740Li over the full lifecycle of the car (mileage: 250,000 kilometres [approx. 155,300 miles], fuel consumption as calculated in the EU test cycle for plug-in hybrid vehicles).

Like the BMW eDrive technology for the plug-in hybrid variants of the new BMW 7 Series, their intelligent lightweight design featuring carbon-fibrereinforced plastic (CFRP) is also based on singular expertise forged in the development of BMW i cars. The body structure with Carbon Core first presented in the new BMW 7 Series is the result of the BMW Group's accumulated know-how in the industrial use of CFRP, which is unparalleled in the automotive industry. Experience gathered at BMW i has also been used in the model-specific configuration of the electric motor, power electronics and lithium-ion high-voltage battery. Customers can rely on innovative products and mobility services originally developed for BMW i cars, such as the BMW i Wallbox and the ChargeNow service, for charging the high-voltage battery at home and during a journey. In addition, the BMW 740e iPerformance, BMW 740Le iPerformance and BMW 740Le xDrive iPerformance can be specified as an option with anti-dazzle BMW Laserlight including BMW Selective Beam, which celebrated its world premiere in the BMW i8 plug-in hybrid sports car.

The BMW eDrive technology tailored specifically for the plug-in hybrid members of the new BMW 7 Series family paves the way for a new form of authoritative driving pleasure in a luxury sedan. Intelligent energy management optimises the interplay of the combustion engine and electric motor, adding another innovative facet to a driving experience defined by sporty handling, outstanding long-distance comfort and a luxurious interior ambience. The electric boost function provides a noticeable increase in dynamic vigour – expressed most prominently by the powertrain's instantaneous responses – and combines with enhanced efficiency courtesy of the electric assist function and the opportunity to drive through town and cross-country on electric power only (and therefore locally emission-free) to create a unique symbiosis of driving pleasure and sustainability unmatched by any rival. The maximum electric range, as per the EU test cycle for plug-in hybrid vehicles, is 44 – 48

06/2016 Page 13

kilometres / 27 – 30 miles for the BMW 740e iPerformance and BMW 740Le iPerformance, or 41 – 45 kilometres / 25 – 28 miles for the BMW 740Le xDrive iPerformance (figures may vary depending on the tyre format specified).

The BMW 7 Series has a long tradition as an innovation showcase for ultrasustainable drive concepts. Back in 1984 the luxury sedan provided the basis for a research vehicle with a hydrogen combustion engine. A succession of other prototypes followed, before the world's first luxury sedan with hydrogen drive system conceived for everyday use and as part of a full development process was unveiled in 2006; the BMW Hydrogen 7 was produced in a small series and – over several million kilometres of testing around the world – provided evidence of its drive concept's practical feasibility. Further down the line, BMW ActiveHybrid technology celebrated its luxury segment premiere in the predecessor to the new BMW 7 Series. The BMW ActiveHybrid 7 was the world's first series-produced vehicle in which a V8 petrol engine, an eight-speed Steptronic transmission and an electric drive system had come together as part of a mild-hybrid concept.

## The best of two worlds: BMW eDrive and BMW TwinPower Turbo technology.

The plug-in hybrid system of the BM BMW 740e iPerformance, BMW 740Le iPerformance and BMW 740Le xDrive iPerformance brings together the latest innovations from the world of combustion engines and electric drive systems. Here, the BMW Group's pace-setting development expertise in the field of powertrain technology comes to the fore in concentrated form. The combustion engine with BMW TwinPower Turbo technology employed by the plug-in hybrid variants of the BMW 7 Series belongs to the BMW Group's new Efficient Dynamics engine family. Developing a maximum output of 190 kW/258 hp, it is the most powerful four-cylinder engine ever fitted in a series-produced BMW. Instantaneous power delivery and peak torque of 400 Newton metres (295 lb-ft) – on tap between 1,550 and 4,400 rpm – imbue the 2.0-litre unit with vivacious yet also poised and authoritative performance.

The package of technology built into the new engine comprises a TwinScroll turbocharger integrated into the cast-steel exhaust manifold, High Precision Injection with a maximum pressure of 200 bar, the latest version of VALVETRONIC variable valve timing and variable camshaft control on both the intake and exhaust sides (Double-VANOS). Balancer shafts with rolling bearing supports in the aluminium crankcase enhance the engine's refinement, while the close-coupled arrangement of the catalytic converter and an electrically controlled wastegate for the turbocharger optimise its

06/2016 Page 14

emissions. Moreover, electronically switchable engine mounts provide the connection with the body. These mounts smooth out the vibrations caused by the engine (which vary according to load) as required, ensuring that all occupants experience exceptionally low vibration levels and the engine delivers outstanding refinement.

Since the plug-in hybrid variants of the luxury sedan come with a specific, extremely powerful starter motor for the combustion engine and a compressor for the climate control system that operates using energy from the high-voltage battery, the petrol engine is equipped with a special belt drive. This removes the need to integrate the generator and refrigerant compressor as required in conventionally powered vehicles. A large proportion of the engine's output and torque is therefore available to be converted into dynamic performance.

The electric motor also displays hallmark BMW performance characteristics. Based on the principle of a permanently excited synchronous motor, the electric drive system stands out with its linear power delivery up into the higher reaches of the rev range and its exceptionally high level of efficiency. Its maximum output is 83 kW/113 hp. And, as is characteristic for electric drive systems, it serves up its peak torque of 250 Newton metres (184 lb-ft) from the word go. The boost effect for the combustion engine provides thrilling, instantaneous responsiveness and power build-up with absolutely no delay when accelerating from stationary, as well as far more dynamic performance whenever a quick burst of speed is required. Furthermore, the electric motor also takes on the role of a generator – powered, depending on the hybrid function selected, either by recuperating energy on the overrun and under braking or by efficiently raising the engine's load points. It then feeds the energy it generates into the high-voltage battery.

The electric motor is fully integrated into the car's eight-speed Steptronic transmission. This ensures that pure-electric driving, the dynamics-enhancing electric boost function and the recuperation of braking energy all happen extremely efficiently. The integration of the electric motor also means the transmission does not require a torque converter (enabling a reduction in weight), while the hybrid module takes over the function of the starter element. The eight-speed Steptronic transmission combines efficiency with shift dynamics and shift comfort at a high level. The transmission's broad spread of ratios helps the car to pull away quickly under acceleration but also promotes low energy consumption when driving at higher speeds. The small rev intervals on upshifts and downshifts benefit both sports performance and driving comfort. Gearshift paddles on the steering wheel are available as an

option, enabling the driver to make manual gear selections with exceptional swiftness and the greatest of ease.

Working together intelligently, the combustion engine and electric drive system bring a system output of 240 kW/326 hp and combined peak torque of 500 Newton metres (369 lb-ft) to the table. Immediate response to every movement of the accelerator and sustained delivery of dynamic power allow the BMW 740e iPerformance to dash from 0 to 100 km/h (62 mph) in 5.4 seconds and the BMW 740Le iPerformance to complete the same sprint in 5.5 seconds. The top speed of both models is electronically limited to 240 km/h (149 mph).

Their sporty driving characteristics are accompanied by extraordinarily low consumption and emissions for members of the luxury sedan class. The BMW 740e iPerformance and BMW 740Le iPerformance post combined petrol consumption of 2.2-2.0 litres per 100 kilometres (128.4-141.2 mpg imp). The  $CO_2$  emissions associated with petrol consumption are 50-45 grams per kilometre (BMW 740Le iPerformance: 51-45 g/km; figures as calculated in the EU test cycle for plug-in hybrid vehicles, may vary depending on the tyre format specified). The exceptional efficiency of the BMW eDrive technology developed using know-how from BMW i is revealed once again in all-electric, locally emission-free driving. The electric power consumption of the plug-in hybrid luxury sedans, as calculated in the EU test cycle, stands at 13.3-12.5 kWh per 100 kilometres for the BMW 740Le iPerformance and 13.3-12.6 kWh per 100 kilometres for the BMW 740Le iPerformance (figures may vary depending on the tyre format specified).

## BMW 740Le xDrive iPerformance: permanent all-wheel drive also applies to pure-electric driving.

BMW eDrive technology is flexible in the ways in which it can be deployed, paving the way for the integration of a plug-in hybrid drive system into different segments and BMW brand models. BMW eDrive can be combined with a large number of combustion engines and model-specific drive concepts as part of made-to-measure solutions. In the BMW 740e iPerformance and BMW 740Le iPerformance the drive delivered by the hybrid system is channelled to the road via the classical route through the rear wheels. The BMW 740Le xDrive iPerformance follows in the tyre tracks of the BMW X5 xDrive40e iPerformance Sports Activity Vehicle as the brand's second model to distribute its power permanently to all four wheels in all drive combinations – i.e. in pure-electric mode, when the combustion engine cuts in and when both drive systems are in use at the same time.

06/2016 Page 16

The intelligent all-wheel-drive system ensures supreme traction, optimised directional stability and enhanced agility through enthusiastically taken corners in all weather and road conditions. An electronically controlled multi-plate clutch enables the fully variable distribution of the engine's power between the front and rear wheels. By linking up with DSC (Dynamic Stability Control), the xDrive system can act in advance to counter understeer or oversteer and direct the power from the engine and motor in such a way as to optimise handling dynamics at all times.

Perfectly executed power distribution gives the BMW 740Le xDrive iPerformance extremely dynamic accelerative ability. Indeed, the journey from rest to 100 km/h (62 mph) is all over in 5.3 seconds.

And yet the combined petrol consumption of the

BMW 740Le xDrive iPerformance is 2.5 - 2.1 litres per 100 kilometres (113 – 134.5 mpg imp) and  $CO_2$  emissions come in at 56 - 49 grams per kilometre (figures as calculated in the EU test cycle for plug-in hybrid vehicles, may vary depending on the tyre format specified). The combined electric power consumption of the BMW 740Le xDrive iPerformance in the EU test cycle is between 13.9 and 13.2 kWh per 100 kilometres (figures may vary depending on the tyre format specified).

## eDrive button on the centre console allows powertrain control to be configured as desired.

The eDrive button on the centre console allows the driver to select from the AUTO eDRIVE, MAX eDRIVE and Battery Control settings, and so determine the operating approach of the plug-in hybrid drive system. AUTO eDRIVE, which is automatically activated when the vehicle starts up, uses intelligent energy management to ensure the combustion engine and electric motor work together to the best possible effect in terms of both efficiency and dynamics. The operating strategy defaults to all-electric mode at low and moderate speeds to utilise the advantages of locally emission-free mobility as widely as possible. The combustion engine only joins the fray at a speed of around 80 km/h (50 mph) or under heavy throttle applications. The model-specific starter motor ensures the switch from pure-electric to hybrid mode takes place extremely smoothly.

The electric drive system also delivers additional torque through its boost function when the combustion engine is in play and high levels of power are required. This configuration comes to the fore in the form of conspicuously instantaneous responses and a noticeable increase in pulling power at all times – which lends the engine the character of a unit with a far larger displacement. Pooling the torque of the engine and electric motor imbues the driving characteristics of the new plug-in hybrid BMW 7 Series variants with

06/2016 Page 17

remarkable poise and assurance. When the driver demands a burst of acceleration, it arrives in a dynamically enhanced package. Furthermore, the electric Assist function enables a targeted lowering of the engine's load points when greater power is summoned, and that enhances its efficiency. Whenever the navigation system's route guidance function is activated, proactive energy management adapts the drive system's operating strategy to optimise efficiency. Furthermore, it ensures the high-voltage battery has sufficient charge remaining to reach the selected destination in the pure-electric driving mode.

The driver can switch to the MAX eDRIVE operating function at the touch of a button. In this setting, the car is powered exclusively by the electric motor, although the combustion engine can be activated at any time by pushing the accelerator into kickdown. The BMW iPerformance variants of the new BMW 7 Series model range can hit a top speed of 140 km/h (87 mph) by means of the electric motor alone. And that means the driver can enjoy relaxed, efficient and locally emission-free mobility not only in city traffic, but also on cross-country journeys.

The Battery Control setting allows the charge of the high-voltage battery to be set manually. The driver can input a target value between 30 and 100 per cent of maximum charge, which is then available for pure-electric driving later in the journey. Depending on the driver's requirements, the charge of the high-voltage battery is maintained at a constant level or – using the electric motor's generator function – increased to the target charge level selected. For example, electric power can be held back or even increased while on the motorway so that it can be deployed subsequently for locally emission-free driving in town. This allows the electric energy to be used in a targeted manner and at the desired time.

Regardless of the setting selected via the eDrive button, when the gearshift lever is moved into the S gate the engine comes to life as required to ensure the maximum combined output of the two drive systems is permanently on tap.

## Driving Experience Control switch with ADAPTIVE mode, clearly noticeable differentiation between SPORT, COMFORT and ECO PRO mode.

The plug-in hybrid variants of the new BMW 7 Series are also fitted as standard with the newly designed Driving Experience Control switch on the centre console. At the touch of a button, the driver can activate a vehicle setting that optimises dynamics, comfort or efficiency. Their selection adjusts the characteristics of the accelerator and steering, the shift profile of the

06/2016 Page 18

Steptronic transmission and the responses of the Dynamic Damper Control system. The range of characters encompassed by the ECO PRO, COMFORT and SPORT modes are even more clearly defined than with conventionally powered vehicles.

COMFORT mode – which is automatically engaged when the driver starts the car – provides the plug-in hybrid BMW 7 Series models with a smoothly balanced overall set-up. In this mode, the electric motor delivers relaxed driving with the lowest possible energy consumption. In SPORT mode the power of both the combustion engine and the electric motor teams up with stiff damper settings, instantaneous responses to movements of the accelerator, sharper shift dynamics and direct steering characteristics to maximise dynamic performance. The electric boost function is stepped up a level in SPORT mode, as is recuperation performance under braking and on the overrun.

The hybrid-specific version of the ECO PRO mode supports an operating strategy which aims to maximise the car's electric range. As a result, the electric boost function supplementing the power of the combustion engine is only activated if the accelerator is pushed into kickdown. Energy recuperation on the overrun also takes a limited form. Instead, a hybrid-specific coasting function is triggered at speeds between 40 and 160 km/h (25 – 99 mph). As soon as the driver releases the accelerator, the combustion engine is switched off. In addition, recuperation of braking energy is reduced to the level required by the onboard power supply. The car therefore runs on the minimum possible energy consumption and with the lowest possible mechanical resistance. Furthermore, as with the other models in the new BMW 7 Series line-up, ECO PRO mode features precisely gauged power control for electrically operated convenience functions, such as the climate control system, seat heating and exterior mirror heating.

Furthermore, the Driving Experience Control switch also offers drivers of plug-in hybrid variants of the new BMW 7 Series the option of selecting ADAPTIVE mode. In this setting, the car's responses noticeably adapt to the driver's style and route profile, taking their cues from movements in the steering wheel, accelerator and brake pedal, as well as from the position of the gearshift lever in the D or S gate. In addition, the navigation system's map data is used to ensure the right set-up option is made available when the driver switches from city driving to the motorway, for example, as well as on twisty sections of road or when approaching a junction.

Page 19

## High-voltage lithium-ion battery: developed specifically for the models at hand, integrated with space-saving skill.

The high-voltage lithium-ion battery in the BMW 740e iPerformance, BMW 740Le iPerformance and BMW 740Le xDrive iPerformance stands out with its compact construction and has a gross capacity of 9.2 kWh (net capacity: 7.4 kWh). It consists of 96 cells arranged in six modules and has its own cooling system integrated into the climate control system for the interior. The high-voltage battery was developed specifically for this model and is accommodated underneath the rear seat bench in a space-saving position that also ensures optimum crash safety. As in its BMW 7 Series siblings, the boot area of the new BMW iPerformance variants therefore also benefits from a level surface and high-convenience usability. It provides 420 litres of space, which far exceeds that of comparable plug-in hybrid models in the luxury sedan segment, while extra capacity can be gained by using the storage compartment underneath the load compartment floor, lowering the cover in the rear section of the boot or opening the side storage compartments.

The energy flow between the high-voltage battery, electric motor and charger is controlled by power electronics likewise developed specifically for these plug-in hybrid models. The power electronics also regulate the supply of energy from the high-voltage battery to the 12V onboard electrical system via a voltage transformer.

## Simple, hassle-free and flexible charging thanks to innovative products and services from BMW 360° ELECTRIC.

The high-voltage battery can be topped up with energy from any domestic power socket, a Wallbox designed for higher currents or public charging stations. The BMW 740e iPerformance, BMW 740Le iPerformance and BMW 740Le xDrive iPerformance come as standard with a charging cable, which is stored in a bag and can be held in place using a tension belt on the left-hand side of the boot.

The battery can be charged to full capacity in under four hours from a domestic power socket, while tailor-made solutions enabling safe, straightforward and rapid charging at home are available through BMW 360° ELECTRIC. The BMW i Wallbox Pure uses its output of 3.7 kW (16 A/230 V) to charge the high-voltage battery in under three hours. The progress of the charging process can be tracked via a graphic in the car's instrument cluster or the BMW Remote app on a smartphone. A second version of the charging station, the BMW i Wallbox Pro, comes with features including a seven-inch touchscreen, which indicates how charging is progressing and allows customers to choose their own settings governing load management and self-produced electricity.

360° ELECTRIC offers an all-encompassing service concept covering everything from the supply and installation of the charging station to maintenance, advice and other services. And there is also the ChargeNow service, which grants straightforward access to partner charging stations and can also be used for the convenient billing of monthly energy costs.

#### Instrument cluster and Control Display with hybrid-specific information.

The charger connection for the high-voltage battery, which can be found under the flap in the left-hand front side panel of the BMW 740e iPerformance, BMW 740Le iPerformance and BMW 740Le xDrive iPerformance, points to the trailblazing character of the drive concept at work here, as does the "eDrive" badge on the C-pillars and the door sill plates. The high-set position of the connection makes the charging process easier. The transfer of technology from BMW i is also flagged up by the BMW i logo on the front side panels (left and right), the BMW kidney grille bars in BMW i Blue and blue hub covers. As with the model designation badges on all BMW models, customers can also choose to have these specific design features of BMW iPerformance models deleted.

Among the most prominent hybrid-specific features in the interior alongside the eDrive button are the special graphic displays in the instrument cluster and Control Display. The former contains an output gauge showing information on the power from the engine / electric motor currently available or being used, as well as a display indicating the charge level of the high-voltage battery. Furthermore, details on the car's electric range and overall range can be called up at any one time, as can the current petrol/electric power consumption, the flow of recuperated electric energy into the high-voltage battery and the progress of a charge.

The iDrive operating system also offers hybrid-specific menu items and displays. During the course of a journey, the driver can call up an energy flow graphic providing information on the interplay of the combustion engine and electric motor, as well as the supply of energy into the high-voltage battery. Other Efficiencytainment functions include displays detailing the car's petrol/electric power consumption history and the distance covered on electric power alone, not to mention a diagram showing how the hybrid system is using navigation data to prepare for an imminent change in the driving situation.

#### Standard equipment includes auxiliary air conditioning.

The high level of standard specification for the BMW 740e iPerformance, BMW 740Le iPerformance and BMW 740Le xDrive iPerformance includes

06/2016 Page 21

LED headlights, the BMW Display Key, the ConnectedDrive navigation package, smartphone integration with an inductive charging facility for the phone battery, and an iDrive operating system expanded to include a touchscreen function for the Control Display and the globally unique BMW gesture control feature. Customers can also look forward to auxiliary heating and air conditioning, which allow them to prepare the car's interior temperature in advance. The heating and air conditioning system of the plugin hybrid models is supplied with energy by the high-voltage battery and works almost silently due to the electric operation of the refrigerant compressor and instantaneous water heater. The auxiliary air conditioning function is powered by the mains supply when the car's battery is being charged, while a timer function allows the advance preparation of the interior and charging of the battery to be programmed via the iDrive menu.

In addition, the BMW Remote app allows the driver to activate the auxiliary air conditioning function from outside the car via a smartphone. It also supplies information on the charge of the high-voltage battery, the location of public charging stations, the distance covered on electric power alone and the amount of petrol saved as a result.

#### Exceptional efficiency combined with driving pleasure, longdistance comfort and made-to-measure luxury.

BMW eDrive technology brings together exceptional efficiency and a form of luxurious driving pleasure and long-distance comfort that speaks to both the present and the future. The intelligently controlled interplay of combustion engine and electric motor in the plug-in hybrid models lends extra allure to the hallmark BMW sporting ability of the new 7 Series. Individually adjustable dynamics and comfort are the product of advanced chassis technology, which in the BMW iPerformance variants of the new BMW 7 Series likewise includes two-axle air suspension with automatic self-levelling and Dynamic Damper Control. Integral Active Steering, meanwhile, is available as an option. Unbeatable occupant protection is provided by an extremely high-strength passenger cell, generously sized deformation zones and precisely defined load paths to redirect impact energy. The positioning of the eDrive technology components guarantees them optimum protection. In the plug-in hybrid models, the integrated safety concept of the BMW 7 Series also includes the battery management system for the high-voltage unit. Among the other items of standard safety equipment on board are front and side airbags, head/curtain airbags for the front and rear rows of seats, a knee airbag on the driver's side, active head restraints, three-point inertia-reel seat belts with belt force limiters and belt tensioners in the front seats, ISOFIX child seat mountings in the rear and the Active Protection system.

06/2016 Page 22

Another item on the list of standard equipment is the Ambient light function, which includes the Welcome Light Carpet and – in the BMW 740Le iPerformance and BMW 740Le xDrive iPerformance – the Ambient highlight in the rear compartment. Among the optional features providing an exceptionally luxurious way to cover the miles are the Bowers & Wilkins Diamond Surround Sound System and the Ambient Air package. Customers can also specify comfort seats, active seat ventilation, the massage function with Vitality Programme and the Heat Comfort package for both front and rear seats. The Executive Lounge option brings an unbeatable sense of personal wellbeing to the rear of the BMW 740Le iPerformance and BMW 740Le xDrive iPerformance, while the Sky Lounge Panorama glass roof is also available for these models as an option.

The selection of driver assistance systems includes the new-generation BMW Head-Up Display as well as the Parking Assistant, Driving Assistant, Driving Assistant Plus and Surround View systems. The BMW iPerformance variants of the new BMW 7 Series can also be specified as an option with the M Sport package, Pure Excellence exterior design and interior design packages and BMW Individual Design Composition.

#### Flexible and efficient production of electric drive systems in modelspecific configurations.

Since the launch of the BMW i3 in 2013, the BMW Group has been series-producing its own electric motors and high-voltage batteries. The company is using the expertise developed under the BMW i banner in the field of electric drive systems with the aim of bringing electrification to other models. BMW eDrive technology is used both in BMW i cars and the BMW brand's plug-in hybrid models.

The electric drive system expertise developed in-house has earned the BMW Group a considerable competitive advantage. This is reflected not only in the exceptional performance figures posted by the electric motors and high-voltage batteries, but also in efficient production methods. The BMW Group has employed an intelligent modular system for eDrive technology to enable the manufacture of a wide variety of electric drive components. This flexible product and production concept allows the BMW Group to respond quickly and precisely to customer requirements around the world. The company is extending the reach of its eDrive technology expertise within its international production network. It is already used in production at the existing locations in Germany and the USA, and will also be rolled out in China in the future.

#### 06/2016 Page 23



# 4. Specifications. BMW 740e iPerformance, BMW 740Le iPerformance.

		BMW 740e iPerformance	BMW 740Le iPerformance
Body			
No of doors/seats		4/5	4/5
Length/width/height (unladen)	mm	5098 / 1902 / 1467	5238 / 1902 / 1479
Wheelbase	mm	3070	3210
Track, front/rear	mm	1617 / 1646	1617 / 1646
Ground clearance	mm	135	135
Turning circle	mm	12.3	12.8
	m opprovite	46	46
Fuel tank capacity Engine oil 2)	approx ltr	5.25	5.25
Weight, unladen, to DIN/EU		1900 / 1975	1940 / 2015
Max load to DIN	kg	685	194072015
Max permissible weight	kg	2585	2600
Max axle load, front/rear	kg	1140 / 1470	1160 / 1475
,	kg	100 / -	100/14/5
Max roofload/towbar download	kg		
Luggage comp capacity	ltr ^	420	420
<u>Air resistance</u>	c <sub>d</sub> x A	0.25 x 2.41	0.25 x 2.42
Drive system		THE EXITE A CONTRACT	h 1. 0
Drive concept		Full hybrid drive, torque vectoring to	
System output	kW/hp	240 / 326	240 / 326
System torque	Nm	500	500
Weight-to-power ratio (DIN)	kg/kW	7.9	8.1
Combustion engine			
Config/No of cyls/valves		in-line / 4 / 4	in-line / 4 / 4
Engine technology		BMW TwinPower Turbo techno High Precision Injection, VALVETR Double VANOS variab	ONIC fully variable valve control,
Effective capacity	cm <sup>3</sup>	1998	1998
Stroke/bore	mm	94.6 / 82.0	94.6 / 82.0
Compression ratio	:1	10.2	10.2
Fuel grade		min RON 91	min RON 91
Output	kW/hp	190 / 258	190 / 258
at	rpm	5000 – 6500	5000 – 6500
Torque	Nm	400	400
at	rpm	1550 – 4400	1550 – 4400
Output per litre	kW/ltr	95.1	95.1
Electric motor		DMM Division I	
Motor technology		BMW eDrive technology: synchronous Steptronic transmission, generator fun high-voltag	ction for energy recuperation for the
Max output	kW/hp	83 / 113	83 / 113
at	rpm	3170	3170
Torque	Nm	250	250
at	rpm	0 – 3170	0 – 3170
Recuperation output	kW	20	20
High-voltage battery			
Storage technology / installation		lithium-ion / unde	rneath rear seat
Voltage	V	351	351
Capacity (gross)	kWh	9.2	9.2
Charging time for 100% charge		2.7 h at 3.7 kW (16 A / 230 V)	2.7 h at 3.7 kW (16 A / 230 V)
Transmission			
Type of transmission		8-speed Steptronic	8-speed Steptronic
Gear ratios I	:1	4.714	4.714
	:1	3.143	3.143
	:1	2.106	2.106
IV	:1	1.667	1.667
V	:1	1.285	1.285
VI	:1	1.000	1.000
VII	:1	0.839	0.839
VIII	:1	0.667	0.667
R	:1	3.317	3.317
Final drive	:1	3.077	3.077
	• • • • • • • • • • • • • • • • • • • •	3.077	0.011

		BMW 740e iPerformance	BMW 740Le iPerformance
Driving dynamics and safety	,		
Suspension, front	<u>/</u>	Double track control arm axle with sep	parate lower track arm level
Suspension, none		aluminium, small steering roll radius, ar automatic self-le	nti-dive, air suspension with
Suspension, rear		Five-link axle, aluminium, with steering	
		anti-dive, double acoustic separation, air s levelling	suspension with automatic self-
Brakes, front		Four-piston fixed-calliper dis	sc brakes, vented
Brakes, rear		Single-piston floating-calliper	disc brakes, vented
Driving stability systems		Standard: DSC incl. ABS, ASC and DTC (Dynamic Traction Control), Cornering Brake Control (CBC), Dynamic Brake Control (DBC), Dry Braking function, Fading Compensation, Start-Off Assistant, Dynamic Damper Control	
Safety equipment		Standard: airbags for driver and front pas and front passenger, head airbags for 1st knee airbag, three-point inertia-reel belts	senger, side airbags for driver and 2nd seat row, driver's side on all seats, integrated at the
		front with belt tightener and belt force limit indicator	
Steering		Electric Power Steer	
Chandra transport		with Servotronic function, optional:	
Steering transmission, overall	:1	16.9	16.9
Tyres, front/rear		225/60 R17 99Y	225/60 R17 99\
Rims, front/rear		7.5J x 17 light-alloy	7.5J x 17 light-allo
Performance		F.4	
Acceleration 0–100 km/h	S		5.5
Maximum speed	km/h		250
Maximum speed electric	km/h	140	140
BMW EfficientDynamics			
BMW EfficientDynamics standard measures		BMW eDrive technology, Electric Power S Auto Start Stop function, Optimum Shift In coasting function and Proactiv BMW EfficientLightweight, optimised aer vents, on-demand operation of ancillary undetachable aic compressor, rear different behaviour, tyres with reduce	ndicator, ECO PRO mode with e Driving Assistant, rodynamic attributes, active air units, map-controlled oil pump, ntial with optimised warm-up
Fuel consumption in EU cyc	le for hybrid v	ehicles"	
With standard wheels and tyres			
Petrol consumption combined	l/100 km		2.0
CO <sub>2</sub> emissions from petrol Electric power consumption combined	g/km kWh/100 km		4: 12.6
Electric range	km	48	48
With 8J x 18 wheels and 245/50			
Petrol consumption combined	1/100 km	2.1	2.
CO <sub>2</sub> emissions from petrol	g/km		4:
Electric power consumption	kWh/100 km	13.1	13.
combined Electric range	km	45	4
With 8.5J x 19 wheels and 245/ With 8.5J x 19 front wheels, 9.5 With 8.5J x 20 front wheels, 10.	45 R19 tyres, a J x 19 rear whe J x 20 rear whe		ar tyres ar tyres
Petrol consumption combined	l/100 km	2.2	2.:
CO <sub>2</sub> emissions from petrol	g/km	50	5
Electric power consumption combined	kWh/100 km	13.3	13.3
Electric range	km	44	44
Emission rating		EU6	EU6

Specifications apply to ACEA markets / data relevant to homologation apply in part only to Germany (weight)

 $<sup>^{1)}</sup>$  Height including roof fin  $^{2)}$  Oil change  $^{3)}$  Fuel consumption and  $\mathrm{CO}_2$  emissions may vary depending on the tyre format specified

06/2016 Page 25

#### BMW 740Le xDrive iPerformance.

		BMW 740Le xDrive iPerformance
Body		
No of doors/seats		4/5
Length/width/height 1) (unladen)	mm	5238 / 1902 / 1479
Wheelbase	mm	3210
Track, front/rear	mm	1617 / 1646
Ground clearance	mm	135
Turning circle	m	12.9
Fuel tank capacity	approx ltr	46
Engine oil <sup>2)</sup>	ltr	5.25
Weight, unladen, to DIN/EU	kg	2000 / 2075
Max load to DIN	kg	655
Max permissible weight	kg	2655
Max axle load, front/rear	kg	1205 / 1485
Max roofload/towbar download	kg	100 / –
Luggage comp capacity	ltr	420
Air resistance	c <sub>d</sub> x A	0.25 x 2.42
Orive system		
Drive concept		Full hybrid drive, torque vectoring to all four wheels
3000pt		from one or both units via BMW xDrive
System output	kW/hp	240 / 326
System torque	Nm	500
Weight-to-power ratio (DIN)	kg/kW	8.3
- 5	9	2.0
Combustion engine		
Config/No of cyls/valves		in-line / 4 / 4
Engine technology		BMW TwinPower Turbo technology: TwinScroll turbocharger,
Engine teermology		High Precision Injection, VALVETRONIC fully variable valve control,
		Double VANOS variable camshaft control
Effective capacity	cm <sup>3</sup>	1998
Stroke/bore	mm	94.6 / 82.0
Compression ratio	:1	10.2
-uel grade		min RON 91
Output	kW/hp	190 / 258
· · · · · · · · · · · · · · · · · · ·		5000 – 6500
at Torque	rpm Nm	400
at	rpm	1550 – 4400
Output per litre	kW/ltr	95.1
=1		
Electric motor		Diana Diana di Caranta
Motor technology		BMW eDrive technology: synchronous electric motor integrated in 8-speed
		Steptronic transmission, generator function for energy recuperation for the high-voltage battery
Max output	kW/hp	83 / 113
viax output at		3170
•	rpm	
Torque	Nm	250
at	rpm	0 – 3170
Recuperation output	kW	20
High-voltage battery		
Storage technology / installation		lithium-ion / underneath rear seat
/oltage	V	351
Capacity (gross)	kWh	9.2
Charging time for 100% charge		2.7 h at 3.7 kW (16 A / 230 V)
<b>Fransmission</b>		
Type of transmission		8-speed Steptronic
Gear ratios I	:1	4.714
II	:1	3.143
III	:1	2.106
IV	:1	1.667
V	:1	1.285
VI	:1	1.000
VI	:1	0.839
VII	:1	0.667
R	:1	3.317
Final drive	:1	3.231

		BMW 740Le xDrive iPerformance
Driving dynamics and cafety		
Driving dynamics and safety Suspension, front	<i>y</i>	Double track central arm evic with congrete lower track arm level
Suspension, none		Double track control arm axle with separate lower track arm level, aluminium, small steering roll radius, anti-dive, air suspension with automatic self-levelling
Suspension, rear		Five-link axle, aluminium, with steering function, anti-squat and
, ,		anti-dive, double acoustic separation, air suspension with automatic self- levelling
Brakes, front		Four-piston fixed-calliper disc brakes, vented
Brakes, rear		Single-piston floating-calliper disc brakes, vented
Driving stability systems		Standard: DSC incl. ABS, ASC and DTC (Dynamic Traction Control), Cornering Brake Control (CBC), Dynamic Brake Control (DBC), Dry Braking function, Fading Compensation, Start-Off Assistant, DSC cross-linked with xDrive all-wheel drive, Dynamic Damper Control
Safety equipment		Standard: airbags for driver and front passenger, side airbags for driver and front passenger, head airbags for 1st and 2nd seat row, driver's side knee airbag, three-point inertia-reel belts on all seats, integrated at the front with belt tightener and belt force limiter, crash sensors, tyre pressure indicator
Steering		Electric Power Steering (EPS)
		with Servotronic function, optional: Integral Active Steering
Steering transmission, overall	:1	16.9
Tyres, front/rear		225/60 R17 99Y
Rims, front/rear		7.5J x 17 light-alloy
Performance		
Acceleration 0–100 km/h	S	5.3
Maximum speed	km/h	250
Maximum speed electric	km/h	140
BMW EfficientDynamics		
BMW EfficientDynamics standard measures		BMW eDrive technology, Electric Power Steering (EPS), hybrid-specific Auto Start Stop function, Optimum Shift Indicator, ECO PRO mode with coasting function and Proactive Driving Assistant, BMW EfficientLightweight, optimised aerodynamic attributes, active air vents, on-demand operation of ancillary units, map-controlled oil pump, detachable a/c compressor, rear differential and power divider with optimised warm-up behaviour, tyres with reduced roll resistance
Food assessmention in Fill and		-L:_L3)
Fuel consumption in EU cyc With standard wheels and tyres		enicies '
Petrol consumption combined	I/100 km	2.1
CO <sub>2</sub> emissions from petrol	g/km	49
Electric power consumption combined	kWh/100 km	13.2
Electric range	km	45
With 8J x 18 wheels and 245/50		
Petrol consumption combined	1/100 km	2.4
CO <sub>2</sub> emissions from petrol	a/km	54
CO <sub>2</sub> emissions from petrol Electric power consumption combined	g/km kWh/100 km	54 13.7
Electric power consumption combined	kWh/100 km	13.7
Electric power consumption combined Electric range With 8.5J x 19 wheels and 245/ With 8.5J x 19 front wheels, 9.5 With 8.5J x 20 front wheels, 10. With 8.5J x 21 front wheels, 10.	kWh/100 km km /45 R19 tyres, ar iJ x 19 rear whee J x 20 rear whee J x 21 rear whee	13.7  42  nd with winter tyres els, 245/45 R19 front tyres, 275/40 R19 rear tyres els, 245/40 R20 front tyres, 275/35 R20 rear tyres els, 245/35 R21 front tyres, 275/30 R21 rear tyres
Electric power consumption combined Electric range With 8.5J x 19 wheels and 245/ With 8.5J x 19 front wheels, 9.5 With 8.5J x 20 front wheels, 10. With 8.5J x 21 front wheels, 10. Petrol consumption combined	kWh/100 km km /45 R19 tyres, ar iJ x 19 rear whee J x 20 rear whee J x 21 rear whee	13.7  42  nd with winter tyres els, 245/45 R19 front tyres, 275/40 R19 rear tyres els, 245/40 R20 front tyres, 275/35 R20 rear tyres els, 245/35 R21 front tyres, 275/30 R21 rear tyres 2.5
Electric power consumption combined Electric range With 8.5J x 19 wheels and 245/ With 8.5J x 19 front wheels, 9.5 With 8.5J x 20 front wheels, 10. With 8.5J x 21 front wheels, 10. Petrol consumption combined CO <sub>2</sub> emissions from petrol Electric power consumption	kWh/100 km km /45 R19 tyres, ar iJ x 19 rear whee J x 20 rear whee J x 21 rear whee	13.7  42  nd with winter tyres els, 245/45 R19 front tyres, 275/40 R19 rear tyres els, 245/40 R20 front tyres, 275/35 R20 rear tyres els, 245/35 R21 front tyres, 275/30 R21 rear tyres
Electric power consumption combined Electric range With 8.5J x 19 wheels and 245/ With 8.5J x 19 front wheels, 9.5 With 8.5J x 20 front wheels, 10. With 8.5J x 21 front wheels, 10. Petrol consumption combined CO <sub>2</sub> emissions from petrol	kWh/100 km km /45 R19 tyres, ar J x 19 rear whee J x 20 rear whee J x 21 rear whee I/100 km g/km	13.7  42  nd with winter tyres els, 245/45 R19 front tyres, 275/40 R19 rear tyres els, 245/40 R20 front tyres, 275/35 R20 rear tyres els, 245/35 R21 front tyres, 275/30 R21 rear tyres 2.5 56

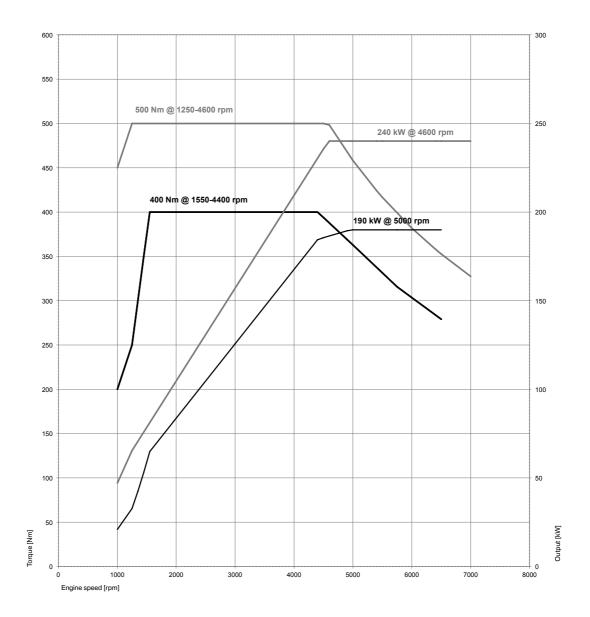
Specifications apply to ACEA markets / data relevant to homologation apply in part only to Germany (weight)

 $<sup>^{1)}</sup>$  Height including roof fin  $^{2)}$  Oil change  $^{3)}$  Fuel consumption and  $\text{CO}_2$  emissions may vary depending on the tyre format specified

**BMW** Media information 06/2016 Page 27



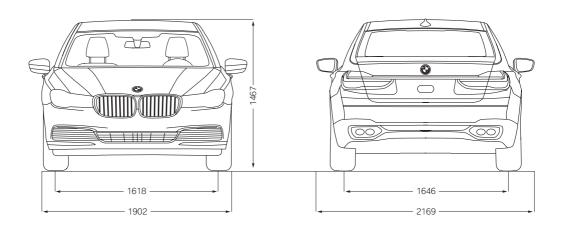
5. Output and torque diagrams.
BMW 740e iPerformance,
BMW 740Le iPerformance,
BMW 740Le xDrive iPerformance. Combustion engine and system.

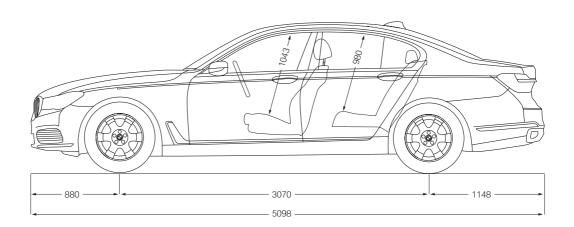


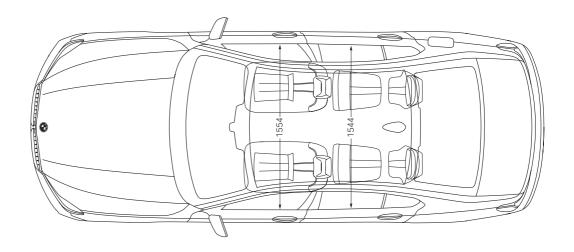
## 6. Exterior and interior dimensions. The new BMW 7 Series.



#### 06/2016 Page 28







#### The new BMW 7 Series Long Wheelbase.

06/2016 Page 29

